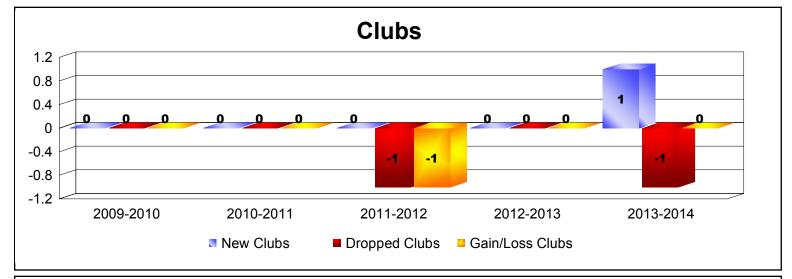
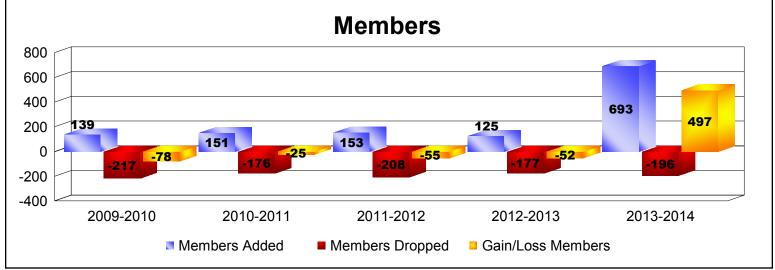
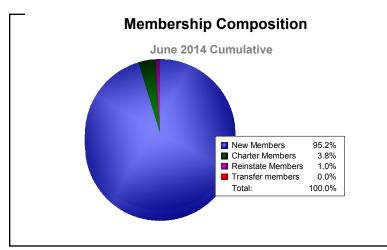
District 334 E

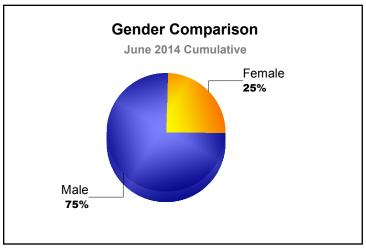
As of June 2014 Cumulative

Year	New Clubs	Dropped Clubs	Gain/ Loss Clubs	New Members	Charter Members	Reinstate Members	Transfer Members	Total Member Added	Total Members Dropped	Gain/ Loss Members
2009-2010	0	0	0	133	0	4	2	139	-217	-78
2010-2011	0	0	0	150	0	1	0	151	-176	-25
2011-2012	0	-1	-1	151	0	1	1	153	-208	-55
2012-2013	0	0	0	123	0	2	0	125	-177	-52
2013-2014	1	-1	0	660	26	7	0	693	-196	497
Average	0	0	0	243	5	3	1	252	-195	57









MBR0065 Page 1 of 1 9/2/2014 12:30:42PM